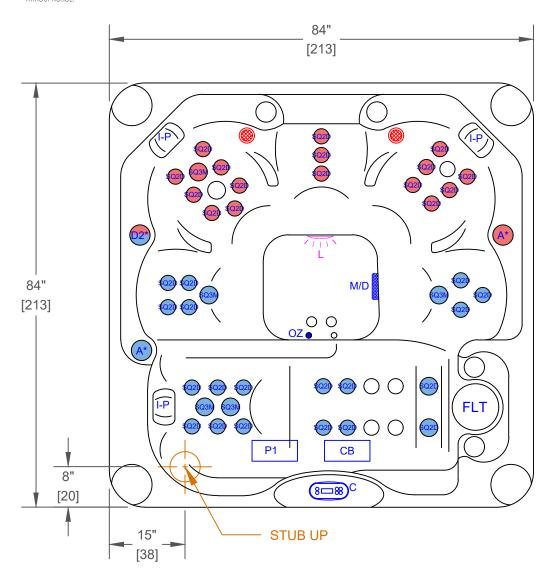
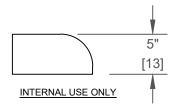
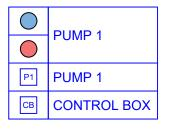


12/21/2023

 DUE TO OUR CONTINUOUS IMPROVEMENT PROGRAM, ALL MODELS AND SPECIFICATIONS ARE SUBJECT TO CHANGE WITHOUT NOTICE.







HPS-740L - LEGEND							
SYMB.	DESCRIPTION	PART NUMBER	QTY.				
SQ2D	EURO DIRECTIONAL BLACK	PLUCS2295051S	35				
SQ3M	MINI-JET MASSAGE	PLUCS2295171S	5				
D2*	2" WATER DIVERTER VALVE - STARFIRE		1				
A*	AIR CONTROL VALVE - STARFIRE		2				
FLT	50 SQ. FT. BIO-CLEAN FILTER WITH TELEWEIR (SQR)		1				
M/D	MAIN DRAIN		1				
С	TP500 CRYSTAL COVE		1				
I-P	INFINITY-PILLOW (NL)		3				
OZ	HYDRO CLEAR OZONATOR		1				
L	5" MULTI COLORED LED LIGHT		1				
P1	HIGH PERFORMANCE PUMP 6.0 BHP		1				
СВ	CONTROL BOX WHISPER HOT™ HEATING SYSTEM		1				

	OPTIONS			
SYMB.	DESCRIPTION	OPTION NUMBER		
	2.0 SOUND SYSTEM	OPT24-S22		
-	WIFI CONNECT	OPT24-WI-FI-BW		

THE INFORMATION SOLE PROPERTY OF IN PART OR AS A W	PROPRIETARY AND CONFIDENTIAL THE INFORMATION CONTAINED IN THIS DRAWING IS THE SOLE PROPERTY OF HEBITAGE SPAS, ANY REPRODUCTION IN PART OR AS A WHOLE WITHOUT THE WRITTEN PERMISSION OF HERITAGE SPAS IS PROHIBITED.		CRYSTAL COVESPAS			
SPECIFICATIONS TITLE		TITLE	JET LAYOUT - STD			
DIMENSION (in)	84"x84"x36"	LINE	HPS-740L		SPAS	
DIMENSION (cm)	213x213x91	MODEL				
DRY WEIGHT	800 LBS [363 Kg]	NUM				
FILLED WEIGHT	4340 LBS [1969 Kg]	DWG NO.			A	
WATER CAP.	425 GAL [1609 L]	SCALE	NTS	SHEE	T 1 OF 1	